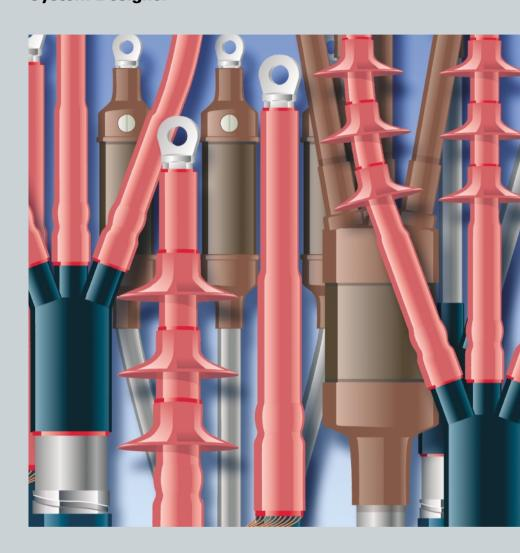




Terminations for polymeric and MIND paper insulated cables from 7.2 kV up to 36 kV

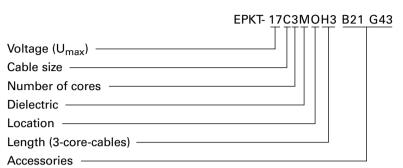
System Designer




Termination systems designer

This worksheet enables you to arrive at a part number for an EPKT termination. Choose one figure from the left-hand column of each table.

Typical part number:





Voltage in kV

7	for 7.2 kV
17	for 12 kV & 17.5 kV
24	for 24 kV
36	for 36 kV

Size in mm²	7.2 kV	12 kV & 17.5 kV	24 kV	36 kV
A	16 - 50	16 - 25	-	-
В	70 - 120	35 - 70	25 - 50	-
С	150 - 240	95 - 240	70 - 185	50 - 95
D	300 - 500	300 - 400	240 - 300	120 - 185
E	630 - 1000	500 - 800	400 - 630	240 - 500
F	-	1000	800 - 1000	630 - 1000

No. of Cores

1	for single (1) core
3	for three (3) core

Dielectric	of insulation type
x	for PLASTIC eg. XLPE, EPDM, EPR, etc.
M	for MIND non-draining paper (not applicable for draining paper cables)


Location	of the termination			
1	for INDOOR			
0	for OUTDOOR			

Length (only 3-core)	of the terminated portion (tail)
H1	for 450 mm long
H2	for 650 mm long (min for 17.5 kV outdoor & 36 kV indoor)
Н3	for 800 mm long (min for 24 kV outdoor & 36 kV outdoor)
H4	for 1200 mm long

Armour Earthing

Wire armour in paper or plastic cables can be effectively terminated to earth by means of mechanical clamping rings. Heat-shrinkable tubing for corrosion protection and an insulated copper conductor for earth connection are also included.

The kits can be ordered separately or with the termination by adding the mod code to the end of the part number.




1-core cables Diameter	Application	on Range (m	Part Number	Mod Code			
Range (mm)	7.2 kV	12 kV	17.5 kV	24 kV	36 kV		
21 - 32	16 - 70	16 - 70	16 - 50	16 - 50	-	EAKT 1636	G 36
33 - 50	95 - 400	95 - 400	70 - 400	70 - 300	16 - 185	EAKT 1637	G 37
51 - 67	500 - 800	500 - 800	500 - 800	400 - 800	240 - 630	EAKT 1638	G 38

3-core cables Diameter	Application	on Range (m	Part Number	Mod Code			
Range (mm)	7.2 kV	12 kV	17.5 kV	V 24 kV 36 kV			
40 - 67	16 - 120	16 - 120	16 - 95	16 - 35	16 - 25	EAKT 1642	G 42
50 - 86	150 - 240	150 - 240	120 - 185	50 - 120	35 - 95	EAKT 1643	G 43
60 - 94	300 - 400	300 - 400	240 - 300	150 - 185	120 - 185	EAKT 1644	G 44
70 - 110	-	-	-	240 - 300	240 - 300	EAKT 1645	G 45

Cable Preparation Kit

Two types of cable preparation kits are also available. The one for paper cable contains cleaning solvent, solder and binding wire.

The one for plastic cable contains abrasive paper, string, cleaning tissues and plastic gloves. These can only be ordered along with terminations by adding the mod code to the end of the part number.



Application	Mod Code
Paper cable	E 01
Plastic cable	E 02

Cable Glands

The Raychem cable gland is used with a wide range of cable boxes designed for compound filling where the distance from bushing to baseplate is al limiting factor. The gland is made to match stud spacings to BS 2562.

It is also available with an insulating plate for separate earthing and of aluminium for single core applications. These can be ordered separately as complete kits or along with the termination by adding the mod code at the end of the part number.



Application	Part Number	Mod Code	
Steel/Small/X-Type/cables up to 95 mm²	EAKT 1605	G 05	
Steel/Large/Y-Type/cables up to 300 mm ²	EAKT 1606	G 06	
Steel/Large/Y-Type/with insulating plate	EAKT 1607	G 07	
Aluminium/Small/X-Type/1-core application	EAKT 1608	G 08	


Note:

The stud hole spacing in the small gland is 66 mm x 66 mm and in the large gland is 86 mm x 95 mm.

Solderless Earth Connection

Copper tape screens on plastic cables can be earthed mechanically by using Raychem's solderless earth connection system. The kit comes complete with a tinned copper earthing braid and a mechanical roll spring for each phase.

These can be ordered separately as kits or with the termination by adding the mod code to the end of the part number.



Diameter over	Applicatio	n Range (m	Part Number	Mod Code			
Screen (mm)	7.2 kV	12 kV	17.5 kV	24 kV	36 kV		
12 - 18	16 - 50	16 - 50	16 - 25	-	-	EAKT 1655	G 55
19 - 24	70 - 150	70 - 150	35 - 95	25 - 70	25 - 35	EAKT 1656	G 56
25 - 30	185 - 300	185 - 240	120 - 185	95 - 150	50 - 70	EAKT 1657	G 57
31 - 44	400 - 630	300 - 630	240 - 500	185 - 500	95 - 300	EAKT 1658	G 58
41 - 65	800 - 1000	800 - 1000	630 - 1000	630 - 1000	400 - 1000	EAKT 1659	G 59

Note:

Solderless earth connections are also available for lead sheaths on paper cables. For such requirements please contact your local sales representative.

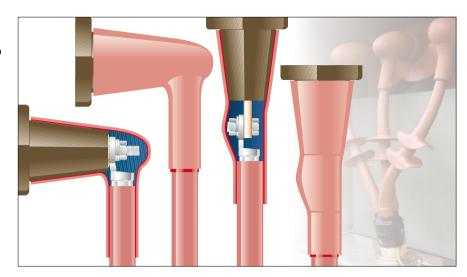
Boots

Insulating boots are moulded parts which are shrunk over the connection between the cable lug and bushing to insulate them. They are used in switchgear and transformers with compound filled boxes where the clearances are insufficient for operation in air or to protect against flash over due to rodents or extreme humidity.

A full range of insulating boots are available up to 17.5 kV. These can be ordered separately by quoting the part number or with the termination by adding a mod code to the end.

Example:

EPKT-17C3MOH3-B07 This kit comes complete with straight boots.



Application range	Straight bo	oots	Right angle	boots - long	Right angle	Right angle boots - short	
	Mod Code	Part Number	Mod Code	Part Number	Mod Code	Part Number	
10 - 35 mm²	B05	RSRB 4022	B08	RSRB 4042	B15	RSRB 4062	
50 - 95 mm²	B06	RSRB 4024	B09	RSRB 4044	B16	RSRB 4064	
120 - 300 mm ²	B07	RSRB 4026	B10	RSRB 4046	B17	RSRB 4066	


Note:

- 1. Long boots are 110 mm long over the bushing. The short boots are 90 mm long.
- 2. Insulating boot kits are also available for up to 36 kV applications. For such requirements please refer to your local sales representative.

Support Insulators and Bracket

Raychem also manufactures a range of hybrid insulators. The sheds of red, non tracking, flexible polymeric material are mounted on a porcelain core. Sets of three, along with a galvanised steel T-bracket, can be ordered for applications up to 36 kV either as separate kits by quoting the part number or with the termination by adding the mod code to the end.

Reference standard IEC 60815, IEC 60071



Part Number	Mod Code	Description	
EAKT 1521	B 21	Insulator Kits 12 kV to 24 kV (light pollution)	
EAKT 1521	B 21	Insulator Kits 12 kV (heavy pollution)	
EAKT 1523	B 23	Insulator Kits 36 kV (light pollution)	
EAKT 1523	B 23	Insulator Kits 17.5 kV to 24 kV (heavy pollution)	
EAKT 1524	B 24	Insulator Kits 36 kV (heavy pollution)	

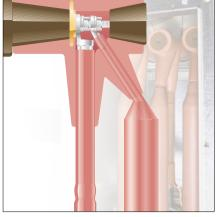
Note:

The voltage is the highest phase-to-phase voltage U_{max}.

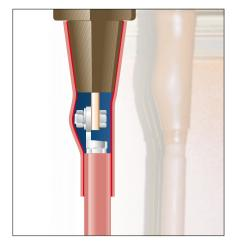
RICS – Insulated adapter termination system for SF₆-insulated switchgear up to 24 kV



T-adapter for perpendicular connection of the termination to SF₆-insulated switchgear



T-adapter for perpendicular connection of termination and surge arrester to SF₆-insulated switchgear



Straight adapter for vertical connection of the termination to SF₆-insulated switchgear

T-adapter

The insulated adapter termination system provides perfect sealing, electrical insulation and an electrical connection between Raychem terminations and SF₆-insulated switchgear up to 24 kV.

Its lead-in insulator (630 A) conforms to DIN 47636 and ANSI IEEE 386. The cable box of the switchgear must be provided with suitable protection against electric shock. The insulating adapter is compatible with all Raychem terminations. Details of the terminations can be found in the cable accessories catalogue.

The insulating body, fixing bolts, terminal stud and backplug are supplied in a 3-phase set complete with installation instruction. Cable lugs and terminations are not included. For double T-connections, the second adapter is of special design and includes connection plug, insulating body, fixing bolts, terminal stud and backplug. It can be combined with first adapters of type RICS-57x3-CU with M16 lugs, but not with adapter for surge arresters type RICS-51x9

T-adapter with surge arrester

Thick walled insulator made of high quality elastomer with sealing face over the termination, bushing cone and plug.

The electrical connection is made with a terminal stud and the cable lug of the termination. Two cable connection is possible. A special plug which allows cable testing without disconnecting the adapter is also offered. The design of the adapter for connecting the surge arrester is basically identical. The elastomer insulator has an additional lead-in duct for the surge arrester. Details of the surge arresters can be found in the brochure EPP 0533.

Scope of supply (for three phases) Insulator, plug, terminal stud, small accessories and installation instructions.

Straight adapter

A thick walled, heat-shrinkable insulating sleeve provides a hermetic seal over the cone of the bushing and the termination. The adapter area is smoothed with a meltable filler strip.

Scope of supply (for three phases) Heat-shrinkable insulating sleeving, filler strip, small accessories and installation instructions. Terminal stud and lug must be enclosed.

RICS – Insulated adapter termination system for SF_6 -insulated switchgear up to 24 kV

RICS T-adapter

Voltage class (U ₀ / U (Um)kV	Cable type	Application range (mm²)	Type of indoor termination	Part Number
6.35 / 11 (12)kV	Polymeric 1C & 3C	25 to 50 70 to 150 185 to 240 300	IXSU-F, POLT, EPKT, TFTI	RICS 5113 RICS 5123 RICS 5133 RICS 5143
8.7 / 15 (17,5)kV	Polymeric 1C & 3C	25 to 35 50 to 95 120 to 185 240 to 300	IXSU-F, POLT, EPKT, TFTI	RICS 5113 RICS 5123 RICS 5133 RICS 5143
12.7 / 22 (24)kV	Polymeric 1C & 3C	10 to 70 95 to 185 240 to 300	IXSU-F, POLT, EPKT, TFTI	RICS 5123 RICS 5133 RICS 5143
6.35 / 11 (12)kV	Paper (MI and MIND) Belted	35 50 to 95 120 to 185 240	EPKT-45xx	RICS 5113 RICS 5123 RICS 5133 RICS 5143
6.35 / 11 (12)kV	Paper (MI and MIND) Screened or belted	35 to 70 95 to 150 185 to 240 300	EPKT	RICS 5113 RICS 5123 RICS 5133 RICS 5143

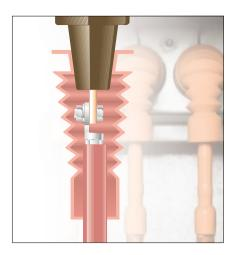
RICS T-adapter with Surge Arrester

Voltage class (U ₀ / U (Um)kV	Cable type	Application range (mm²)	Type of indoor termination	Part Number
6.35 / 11 (12)kV	Polymeric 1C & 3C	NA NA	IXSU-F, POLT, EPKT, TFTI	
		185 to 240		RICS 5139
		300		RICS 5149
8.7 / 15 (17,5)kV	Polymeric 1C & 3C	NA NA	IXSU-F, POLT, EPKT, TFTI	
		120 to 185		RICS 5139
		240 to 300		RICS 5149
12.7 / 22 (24)kV	Polymeric 1C & 3C	NA	IXSU-F, POLT, EPKT, TFTI	
	,	95 to 185		RICS 5139
		240 to 300		RICS 5149
6.35 / 11 (12)kV	Paper (MI and MIND)	NA	EPKT-45xx	
	Belted	NA		D100 - 1
		120 to 185		RICS 5139
		240		RICS 5149
6.35 / 11 (12)kV	Paper (MI and MIND)	NA	EPKT	
	Screened or belted	NA		
		185 to 240		RICS 5139
		300		RICS 5149

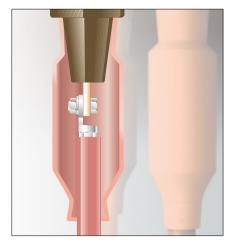
Tests

The adapters meet Cenelec HD629.1S1, IEC 540, VDE 0278 and ANSI IEEE 386 standards, as well as the Raychem specification PPS 3013, in addition they were type tested together with most switchgear. The test requirements and results are summarised in Raychem test reports, which are available on request.

RCAB - Elastomeric insulating bushing boot for bushings up to 17.5 kV and 24 kV



RCAB right angle or inline application up to 17.5 kV



RCAB inline application up to 24 kV

Raychem elastomeric insulating boots are moulded parts which fit over the connection between the cable lug and the inline or rightangled equipment bushing to improve phase-to-phase and phaseto-ground insulation. They are used in switchgear and transformer cable boxes where the air clearances are insufficient for normal operation, or to protect against flashover due to rodents or high humidity. The non-tracking elastomeric housing has excellent erosion resistance, dielectric properties and environmental resistance, giving superb per-formance in areas of high humidity and electrical stress.

RCAB boots works in combination with all Raychem termination product lines including both elastomeric and traditional heatshrink technology. RCAB boots are quick and easy to install and do not require any taping of the bushing or the termination. The boot can easily be removed and reinstalled without the need for additional material or tooling, allowing access to the bushing connection for test purposes. The universal screw EXRM-1366 is available on request.

Each kit contains elastomeric insulating boots, collars (if required) for three phases and installation instructions.

The insulating body is supplied in a 3-phase set complete with installation instruction. Fixing bolts, terminal stud and cable lugs are not included. Terminal studs with a M16 thread can be ordered separately as EXRM-1366. The adapter is to be used in combination Raychem teminations.

RCAB adapter

Voltage class (U ₀ / U (Um)kV	Cable type	Application range (mm²)	Type of indoor termination	Part Number
6.35 / 11 (12)kV	Polymeric 1C & 3C	35 to 300	IXSU-F, POLT, EPKT, TFTI	RCAB 4120
12.7 / 22 (24)kV	Polymeric 1C & 3C	50 to 300	IXSU-F, POLT, EPKT, TFTI	RACB 5120

Tests

The adapters meet Cenelec HD629.1S1, IEC 540, VDE 0278 and ANSI IEEE 386 standards, as well as the Raychem specification PPS 3013, in addition they were type tested together with most switchgear. The test requirements and results are summarised in Raychem test reports, which are available on request.

All of the above information, including drawings, illustrations and graphic designs, reflects our present understanding and is to the best of our knowledge and belief correct and reliable. Users, however, should independently evaluate the suitability of each product for the desired application. Under no circumstances does this constitute an assurance of any particular quality or performance. Such an assurance is only provided in the context of our product specifications or explicit contractual arrangements. Our liability for these products in our standard terms and conditions of sale. ALR, AMP, AXICOM, B&H, BOWTHORPE EMP, DORMAN SMITH, DULMISON, GURO, HELLSTERN, LA PRAIRIE, MORLYNN, RAYCHEM, and SIMEL are trademarks. CROMPTON is a trademark of Crompton Parkinson Ltd. and is used by Tyco Electronics under licence.



















the electrical power industry. Our product range includes: cable accessories, connectors & fittings, electrical equipment, instruments, lighting controls, insulators & insulation enhancement and surge arresters.









For more information and your country contact person, please visit us at: http://energy.tycoelectronics.com

Energy Division - a pioneer in the development of economical solutions for





