## FOOT SWITCH

#### **Features**

- Momentary pedal action versions available
- Metal die-cast and plastic body are available

#### **Product Selection**

EFS - 🗆

12

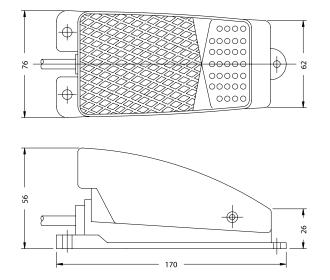
1.TYPET		2.RATING
	EFS	A: 15A 250VAC
		<b>B</b> : 10A 250VAC
	EFS-D TYPE	10A 250VAC
	FS TYPE	1: 10A 250VAC

#### **Dimensions**

Unit: mm

EFS-A EFS-B








H1

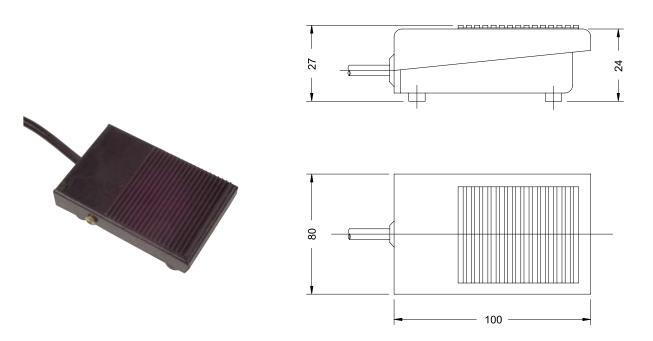
# FOOT SWITCH

### **Dimensions**

Unit: mm



FS-1





H2